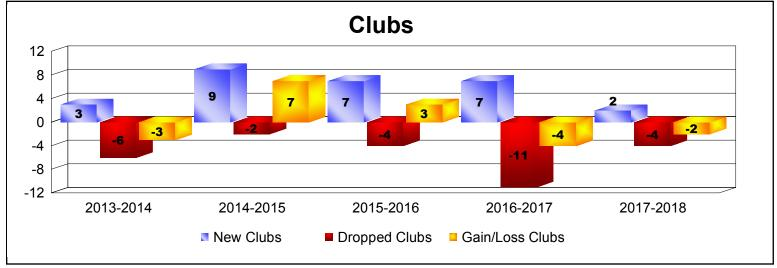
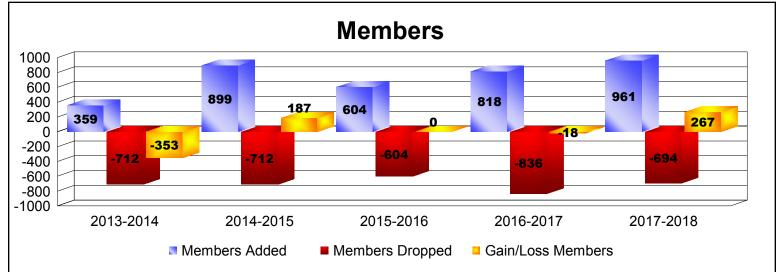
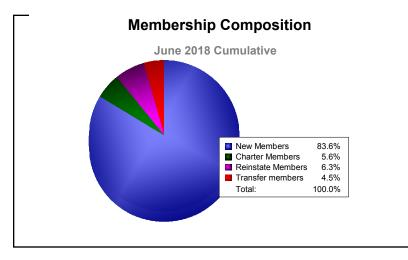
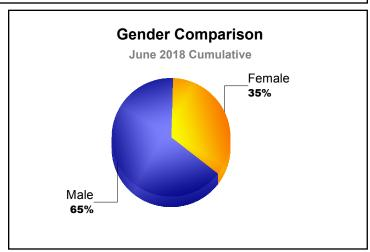
District 321C2 As of June 2018 Cumulative

Year	New Clubs	Dropped Clubs	Gain/ Loss Clubs	New Members	Charter Members	Reinstate Members	Transfer Members	Total Member Added	Total Members Dropped	Gain/ Loss Members
2013-2014	3	-6	-3	205	84	50	20	359	-712	-353
2014-2015	9	-2	7	404	417	62	16	899	-712	187
2015-2016	7	-4	3	271	254	58	21	604	-604	0
2016-2017	7	-11	-4	463	255	59	41	818	-836	-18
2017-2018	2	-4	-2	803	54	61	43	961	-694	267
Average	6	-5	0	429	213	58	28	728	-712	17









MBR0065 Page 1 of 1 8/27/2018 9:23:21AM